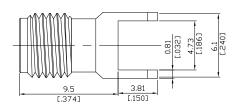
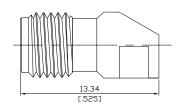


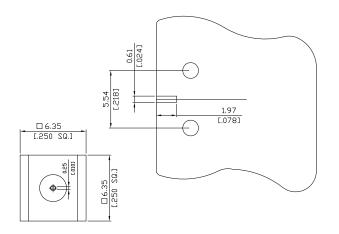
# Technical Data Sheet

# SMA Straight PCB Jack

# SMA2I50-1334B/91







All dimensions are in mm [inch]
Tolerances according to DIN ISO 2768-mH

## Interface

According to

MIL-C-39012; MIL-STD-348A/310

## Electrical Data

Impedance Frequency 50 Ω

DC to 18 GHz

#### Mechanical Data

Coupling mechanisms
Board mounting type

Weight

Screw-lock Through Holes N/A

## Environmental Data

Temperature range RoHS -65°C to +165°C compliant

#### Material And Plating

maioriai , ma i raimg		
Connector parts	Material	Plating
Centre contact	Beryllium Copper	Gold plating(Nickel underplated)
Body	Brass	Gold plating(Nickel underplated)
Insulator	PTFF	

#### Packing

Single or 100

The facts and figures herein are carefully compiled to the best of our		
knowledge, but they are intended for general informational purposes only		
In the effort to improve our products, we reserve the right to make changes		
judged to be necessary.		

	- 1 /: - 1 1
	Rosnol RF/Microwave Technology
	www.rosnol.com ; info@rosnol.com
Date:	Phone:+886-3-463-5095
19/11/10	Fax:+886-3-463-5952