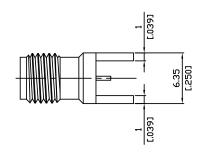
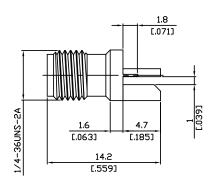


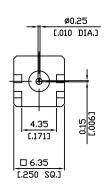
Technical Data Sheet

SMA Straight PCB Jack Flat End

SMA2H3B50-0100A/91







All dimensions are in mm [inch] Tolerances according to DIN ISO 2768-mH

According to

Interface

MIL-C-39012, MIL-STD-348A/310

Electrical Data

Impedance Frequency

50 Ω

DC to 18 GHz

Screw-lock

End Launch

Mechanical Data

Coupling mechanisms Board mounting type Weight

0.0015 kg

Environmental Data

Temperature range RoHS

-65°C to +165°C compliant

Material And Plating

Connector parts	Material	Plating
Centre contact	Beryllium Copper	Gold plating(Nickel underplated)
Body	Brass	Gold plating(Nickel underplated)
Insulator	PTFE	

Packing

Single or 100

Related Document

Mounting Dimension MD122

The facts and figures herein are carefully compiled to the best of our
knowledge, but they are intended for general informational purposes only
In the effort to improve our products, we reserve the right to make changes
judged to be necessary.

		Rosnol RF/Microwave Technology www.rosnol.com; info@rosnol.com	
10 (11 (10		Phone:+886-3-463-5095	
	19/11/10	Fax:+886-3-463-5952	